THE POWER OF COMMUNITY

"ALONE, WE CAN DO SO LITTLE; TOGETHER, WE CAN DO SO MUCH" Community

HELEN KELLER

Agenda



- MUD 41 Directors
- 5 Year Comparison
- 2024 Repairs
- Bond Updates
- 2025 Projects
- MUD 41 Tax 2025
- MS4 Requirements
- Emergency Communications

improvements sanitary drainage wastewater sewer cost-effective resiliency quality capital asset replacement management repairs clean planning water maintenance infrastructure

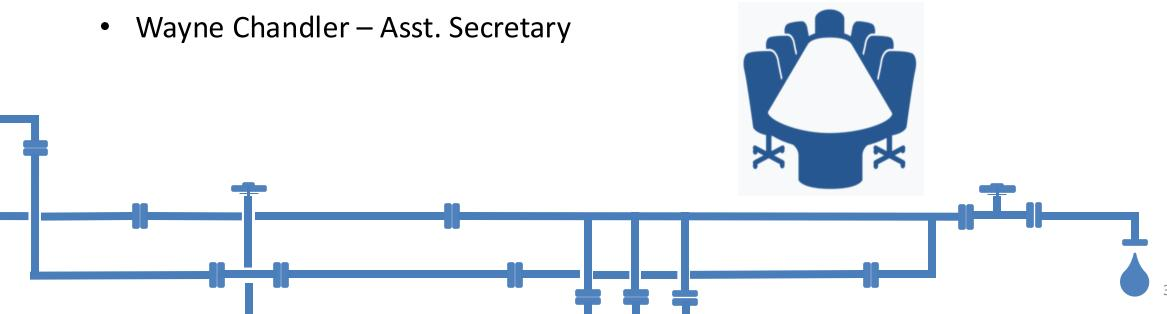
Board of Directors Meetings

Board of Directors

- Juan Villarreal President
- Chris Rush Vice President
- Gary Cooper Secretary
- Royce Phillips Asst. Secretary

Meetings are held on the first Monday of each month at 4:00 pm at 15500 Voss Road, Suite 200.

The public is welcome to attend.



	Five Year Revenue and Expenditures Comparison											ML IF
			2024		2023		2022		2021		2020	
Revenues												
	Property Taxes	\$	1,246,503	\$	1,247,879	\$	1,259,076	\$	1,252,291	\$	1,106,661	
	Water Service	\$	222,657	\$	236,789	\$	229,640	\$	199,362	\$	205,606	
	WasteWater Service	\$	248,415	\$	223,222	\$	219,821	\$	220,225	\$	220,246	
	Garbage Service	\$	308,866	\$	285,551	\$	269,755	\$	253,375	\$	239,504	
	Water Authority Fees	\$	478,415	\$	575,460	\$	525,127	\$	492,792	\$	489,868	
	Penalties & Interest	\$	25,791	\$	17,844	\$	25,129	\$	28,094	\$	24,666	
	Investment Revenues	\$	245,477	\$	253,997	\$	62,324	\$	57,021	\$	79,331	
Total Revenues		\$	2,776,124	\$	2,840,742	\$	2,590,872	\$	2,503,160	\$	2,365,882	
Expenditures												
	Professional Fees	\$	348,611	\$	355,690	\$	271,673	\$	206,540	\$	198,901	
	Contracted Servcies	\$	462,232	\$	429,188	\$	411,165	\$	377,800	\$	355,646	
	Purchased Water	\$	557,337	\$	609,516	\$	591,919	\$	517,778	\$	492,046	
	Utilities	\$	58,870	\$	59,360	\$	46,152	\$	54,644	\$	54,546	
	Repairs and Maintenance	\$	732,234	\$	726,568	\$	467,565	\$	389,149	\$	346,681	
	Other	\$	339,610	\$	363,063	\$	271,225	\$	298,759	\$	238,002	
	Capital Outlay	\$	53,337	\$	68,000	\$	624,060	\$	306,166	\$	194,814	
Fotal Expenditures		\$	2,552,231	\$	2,611,385	\$	2,683,759	\$	2,150,836	\$	1,880,636	1
Net Revenue		\$	223,893	\$	229,357	\$	(92,887)	\$	352,324	\$	485,246	

2024 MUD 41 Line Distribution Repairs



- 1 Repair to sewer lines
- 34 Repairs to water line distribution

FORT BEND COUN

Bond Issue Summary



- Previously Issued Bonds 1987-2002 \$18,800,000
- 2021 Bond Election:
 - >\$20,200,000 Authorized
 - ≽\$7,000,000 Unissued Re-authorized
- \$5,855,000 WS&D Bonds Issued in 2023:
 - Approximately \$2.3M spent to date

Bond Projects - Completed



Water Plant Generator Replacement (Complete August 2021): \$186,411 (



Motor Control Center Replacements (Completed September 2022): \$775,092



Bond Projects – In Construction



Off-Site Lift Station Rehabilitation: \$214,000



WWTP Generator Replacement: \$459,469



WWTP Lift Station and Manhole Rehabilitation: \$374,500





Approved Bond Projects – In Construction

Red Gully Waterline(Bidding) Replacement: est. \$222,000




Sanitary Sewer CCTV & Rehabilitation: \$607,490



Bond Projects – In Design



WWTP Improvements: \$1,140,000

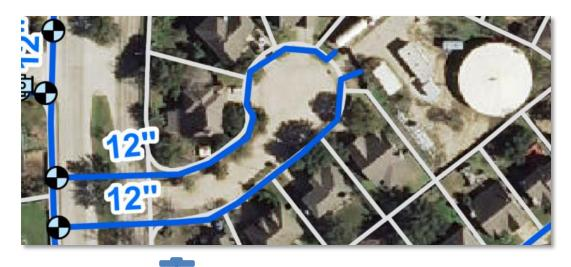


2025 MUD 41 Projects



Replace Major Underground Water Distribution Pipes:

- Clover Lodge Water Line Replacement
 - Water Mains Leaving the Water Plant
 - > \$214,938

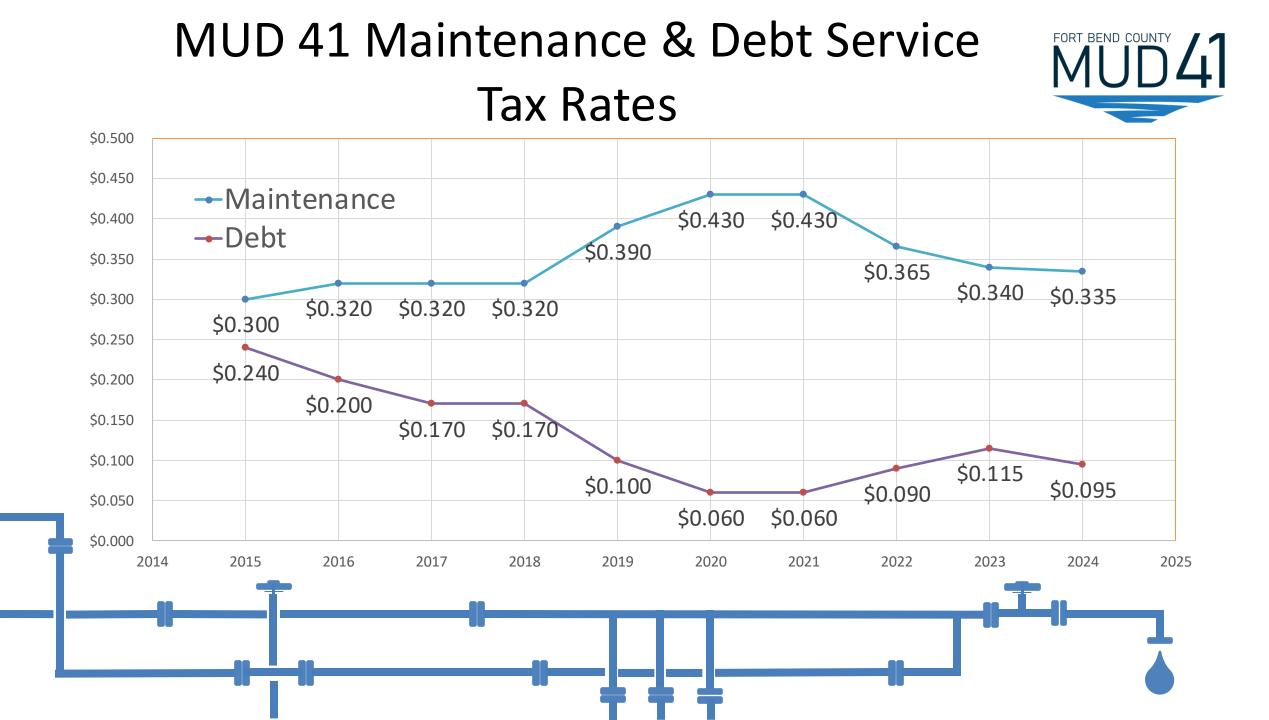




MUD 41 and Neighboring Property Tax



FORT BEND COUNTY



NOT ALLOWED IN THE STORM SEWER

- Vehicle and Equipment Oil Leaks
- Chemicals
- Oils, Paints, Solvents
- Pet Waste
- Trash & Debris
- Chlorinated or Saltwater Swimming Pool Water
- Excess Lawn Clippings Grass, Leaves, Mulch, Branches
- Recyclables and Floatables
- Excess Fertilizers and Pesticides
- Construction Materials, Sediment, Silt



STORM

DRAIN

FORT BEND COUNTY

NOT ALLOWED IN THE STORM SEWER






ONLY RAIN DOWN THE

> STORM DRAIN









NOT ALLOWED IN THE STORM SEWER

Markers

You may have seen these markers throughout the neighborhood on inlets (or gutters) that collect stormwater runoff.

These are reminders that **<u>NOTHING</u>** is allowed down the strom drain except runoff! Illicit discharges pollute waterways.

ONLY RAIN DOWN THE STORM DRAIN



FORT BEND COUNTY MUD4

WHAT TO DO IF YOU SEE SOMETHING

Report it!

If you see something being poured into or near a storm drain or any illegal dumping, REPORT IT! Please call MUD/Municipal Operations and Consulting at 281.367.5511 Provide additional details (location/address, incident type, etc. if needed.

HELP STOP ILLEGAL DUMPING

Important Contact Info



FBCMUD No. 41

https://fbcmud41.com

Fort Bend County Municipal Utility District No. 41 c/o Schwartz, Page & Harding, L.L.P. 1300 Post Oak Boulevard, Suite 2400 Houston, Texas 77056 713-623-4531

Flood Warning System

https://www.harriscountyfws.org

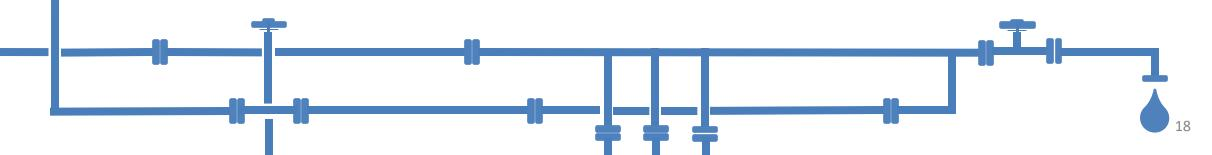
Notifies Residents Quickly - sign up for alerts Rainfall and stream elevations in near real-time Estimated flood level of flooding in Red Gully Gauge for Red Gully at West Airport (Gauge 8003)

Best Trash LLC.

19430 FM 1093 Rd Richmond, Texas 77407 Telephone: <u>281-313-2378</u> FAX: 281-313-2379

Operator

Municipal Operations and Consulting Inc Keith Arrant 20141 Schiel Rd. Cypress, TX 77433 (281) 367-5511



Emergency Alert System



- Notifies Residents Quickly
- Used to Announce:
 - Main Line Breaks
 - Freeze Warnings
 - Flooding Streets
 - Scheduled Maintenance

How to Register Online

https://www.tcg.news/signup/fbcmud41

Register By Text: Text "yes" to 832-924-2729

